



FOOTPATH

2.0m

REFER TO DRAWING

CLO-CSC-ZZ-XX-DR-C-0033 DETAIL -

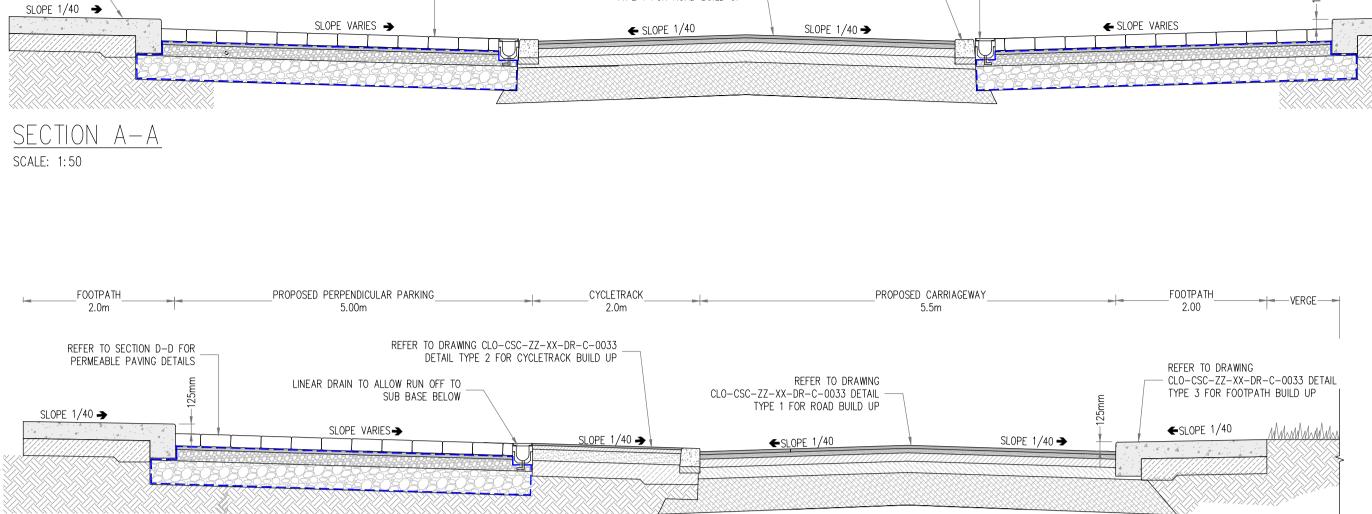
TYPE 3 FOR FOOTPATH BUILD UP

\_PROPOSED PERPENDICULAR PARKING\_

5.0m

REFER TO SECTION D-D FOR

PERMEABLE PAVING DETAILS



REFER TO DRAWING

CLO-CSC-ZZ-XX-DR-C-0033 DETAIL -TYPE 1 FOR ROAD BUILD UP

PROPOSED CARRIAGEWAY


5.5m

REFER TO DRAWING CLO-CSC-ZZ-XX-DR-C-0032

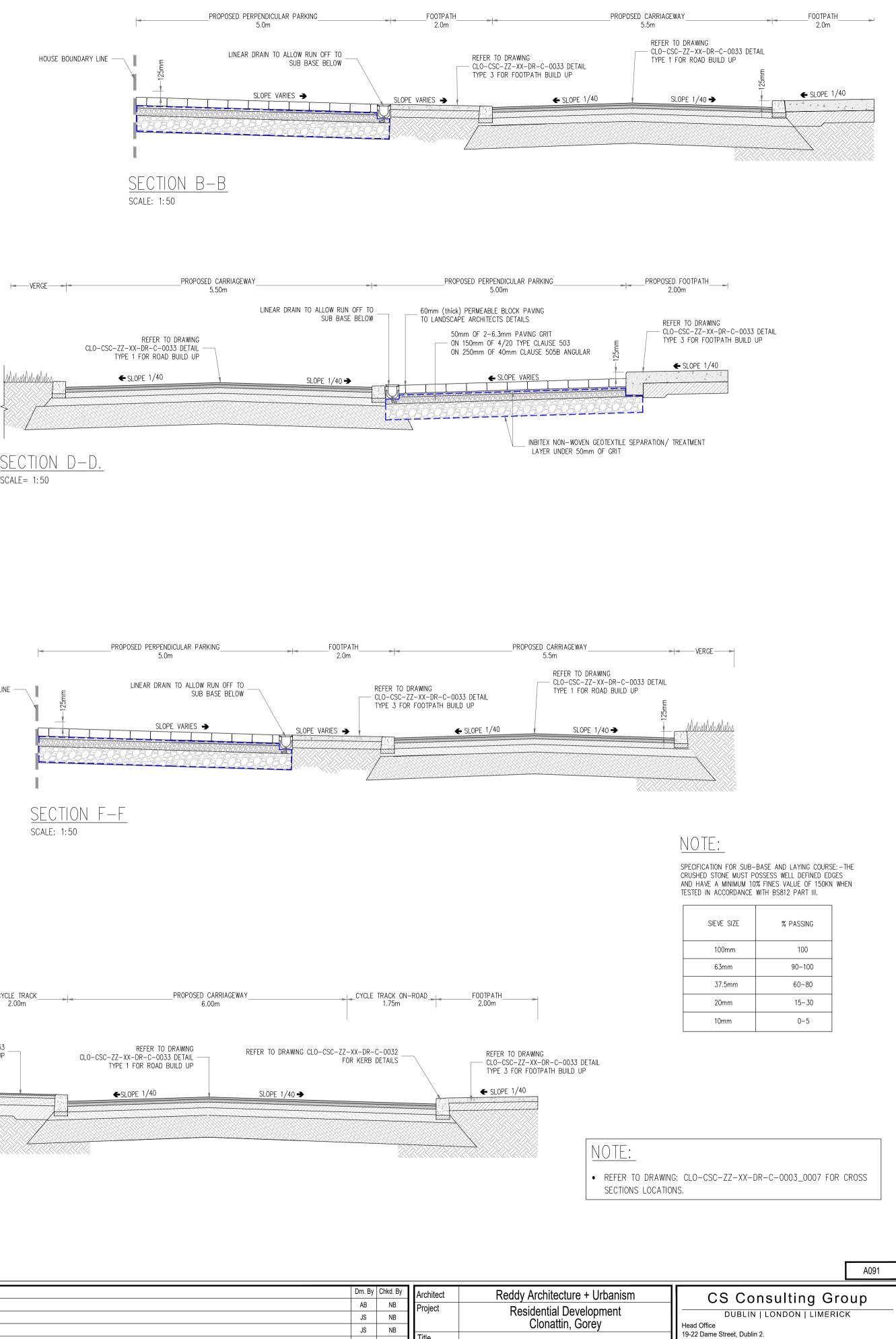
FOR KERB DETAILS

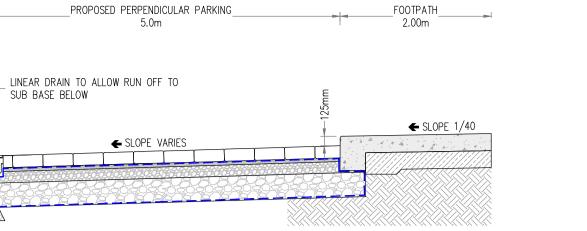
			<u>SECTION H-H</u>		
			SCALE: 1:50		
ct's drawings. ijunction with all other Architectural and Engineering t drawings and Specifications. ING. Use figured dimensions only. be reproduced or transmitted in any system of any nature without the written	Rev. No.	Date	REVISION NOTE	Drn. By	Chkd. By
	P1	05.11.2020	Section G-G added	AB	NB
	P2	22.01.2021	OSI Licence Updated	JS	NB
	P3	01.02.2021	Section H-H added	JS	NB
r except as agreed h the document was originally issued.				+	
nce Number EN 0074021					
	-				


## REFER TO DRAWING - CLO-CSC-ZZ-XX-DR-C-0033 DETAIL











Proposed Typical Cross Sections Dwg. No. CLO-CSC-ZZ-XX-DR-C-0034 Revisior **P3** GL NB 1:1000@A1 AB May 2020

## T: +353 (0)1 5480863 F: +353 (0)1 9011355 e: info@csconsulting.ie w: www.csconsulting.ie Quality I.S. EN ISO 9001:2008 -Environment I.S. EN ISO 14001:2004 NSAI Energy I.S. EN ISO 50001:2011 Certified Health & Safety OHSAS 18001:2007